High Power Laser Diode 4CM Fiber Module



Part Number: 4CM-104

High Power 4CM Fiber Coupled Module Multi-Mode Fabry-Perot Wavelength at 1470nm

Features

- High Output Power
- High Dynamic Range
- High Efficiency
- 4CM Fiber Coupled Module
- Cost Effective
- Red Aiming Beam
- Thermistor
- Custom Wavelengths Available

Application

Professional Medical



SemiNex delivers the highest available power at infrared wavelengths between 12xx and 19xx nm. When necessary, we will further optimize the design of our InP & GaSb laser chips to meet our customers' specific optical and electrical performance needs. Diodes, bars and packages are tested to meet customer and market performance demands. Typical results and packaging options are shown. Contact SemiNex for additional details or to discuss your specific requirements.





Specification

4CM-104



Optical	Symbol	Тур.	Units
Center Wavelength	λ _c	1470	nm (±20)
Output Power (CW)*	P _{out}	18	Watts (±10%)
Spectral Width FWHM	Δλ	20	nm
Slope Efficiency	η	1.4	W/A
Optical Fiber Core Dia.		400	μm
Optical Fiber NA		0.22	
Electrical	Symbol		Units
Power Conversion Eff.	η	22	%
Operating Current	lop	14	А
Threshold Current	Ітн	0.9	А
Operating Voltage	Vop	5.4	V
Aiming Beam	Symbol		Units
Output Power	Pa	2	mW
Wavelength	λ _a	635	nm
Operating Current	lop	50	mA
Voltage Limit	V _{max}	2.2	V
Mechanical			Units
Connector Type		SMA905	
Fiber Length		1.5	meters
Thermistor			
Thermistor Constant		3477	β
Thermistor Resistance		10	K ohm
		Range	
Operating Temp.**		-40 to 60	°C
Storage Temp.		-40 to 80	°C

*Specified values are rated at a constant heat sink temperature of 20°C. **High temperature operation will reduce performance and MTTF. Unless otherwise indicated all values are nominal.

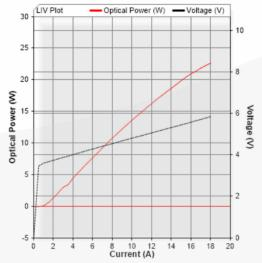
High Power Laser Diode 4CM Fiber Module



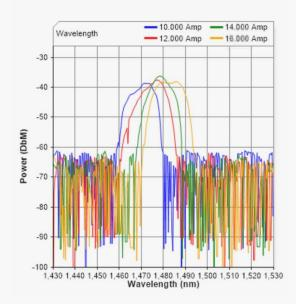
SemiNex Laser Diodes 4CM-104

Graphs & Data

Typical 4CM L-I-V Characteristics



Typical 4CM Output Spectrum



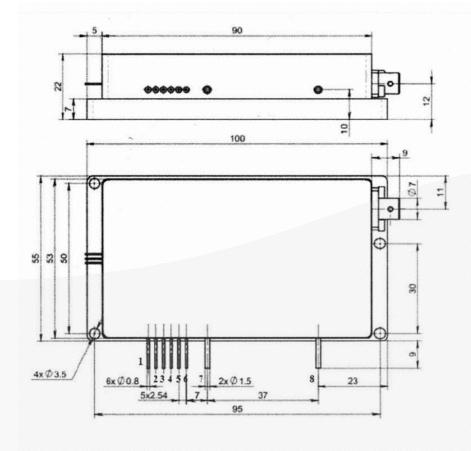


High Power Laser Diode 4CM Fiber Module



Mechanical Drawing





Pins	Function	
1	PD (P) *	
2	PD (N) *	
3	Red Aim (+)	
4	Red Aim (-)	
5	Thermistor*	
6	Thermistor*	
7	LD (-)	
8	LD (+)	

All statements, technical information and recommendations related to the product herein are based upon information believed to be reliable or accurate. The accuracy or completeness herein is not guaranteed, and no responsibility is assumed for any inaccuracies. The user assumes all risks and liability whatsoever in connection with the use of a product or its application. SemiNex Corporation reserves the right to change at any time without notice the design, specification, deduction, fit or form of its described herein, including withdrawal at any time of a product offered for sale herein. Users are encouraged to visit www.seminex.com for the latest data. SemiNex Corporation makes no representations that the products herein are free from any intellectual property claims of others. Please contact SemiNex for more information. 2024 SemiNex Corporation

